Scheduling of EDF nuclear power plants outages : problem, current approach and areas of research in progress

D. Defossez, G. Petrou

EDF R&D - OSIRIS

PGMO-COST Workshop on Validation and Software 27 October 2014 - Ecole Polytechnique

Problem presentation Mathematical formulation

Contents

(1)

Introduction

- Problem presentation
- Mathematical formulation

Current approach

- Principles
- Outages movements
- Schedule evaluation
- Perspectives
- 3 Research in progress
 - Where do we want to go?

Annexes

• References

Problem presentation Mathematical formulation

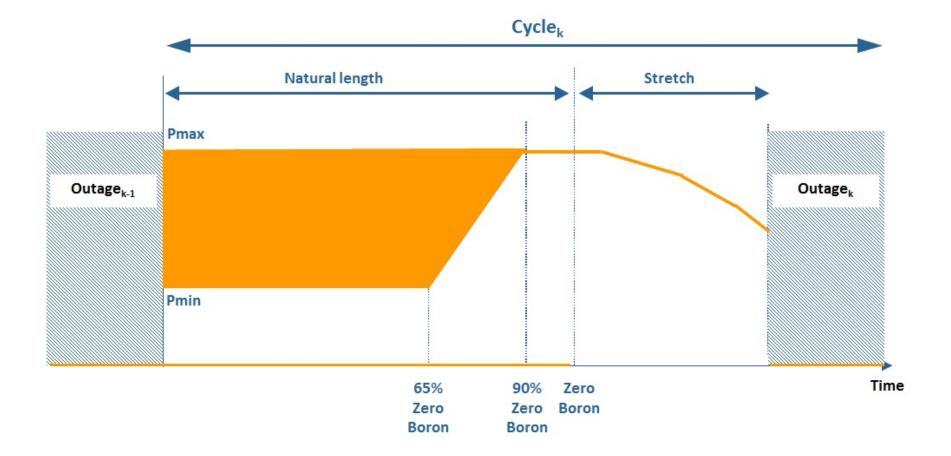
Electricity generation

- ≈ 60 Nuclear Reactors (REP) (index i ∈ {1...I}) have to be stopped periodically for refueling and maintenance operations (index of cycles k ∈ {1...K}).
- ≈ 100 "Classical" Groups (CG) can produce continuously, including Conventional Thermal Units (e.g. oil, coal, gas) and Market Groups modeling the exchanges with the spot market (index $j \in \{1...J\}$).
 - ► REPs' production cost is much less than CGs'.
 - REPs' installed capacity represents about 50% of the total installed capacity and 70% of "thermal" capacity.
 - REPs' production represents about 73% of the total production.

Problem presentation Mathematical formulation

REPs' constraints (1/2)

Concerning the production cycle :



Problem presentation Mathematical formulation

REPs' constraints (2/2)

Concerning the outages :

- Specific timeframe for the beginning/ending of the outages.
- Maximum number of overlapping outages.
- Maximum weeks of overlapping for pairs of outages.
- Minimum weeks of spacing for pairs of outages.

Problem presentation Mathematical formulation

Objective

Find the optimal nuclear outage schedule for a 5-year time horizon,

while satisfying :

- the residual thermal demand;
- the operating constraints of the REPs and the CGs;
- the scheduling and resources constraints for the REPs' outages.

Essentially, REPs' outages have to be scheduled during low demand periods.

Problem presentation Mathematical formulation

Operational process

- The *outages dates* and the *refuels* are the only decisions applied through the operational process.
- They are recalculated every two months for a sliding horizon starting from the current state of the system, without modifying them during the current two months.
- The units *productions* are optimized at short-term horizons by other models.
- We do not search for « strategies », « feedback laws », « decision rules » for the outages scheduling (nor a fortiori for the productions) that would allow us to calculate the optimal future decisions using the observations.

"Model Predictive Control process" in terms of automatic control

Problem presentation Mathematical formulation

Contents

(1)

Introduction

- Problem presentation
- Mathematical formulation
- Current approach
 - Principles
 - Outages movements
 - Schedule evaluation
 - Perspectives
- 3 Research in progress
 - Where do we want to go?

Annexes

• References

Problem presentation Mathematical formulation

Uncertainties

- **Demand** to satisfy for every time step : D_t^{δ} ;
- Price and volume of buying/selling using Market Groups, correlated with the demand through temperature : $C_{j,t}^{\delta}$, $Pmax_{j,t}^{\delta}$;
- Maximum power of the Conventional Thermal Units, affected by hazardous faults : Pmax^θ_{i,t};
- Outages duration of the REPs : $Lga_{i,k}^{\psi}$;
- Maximum and minimum power of the REPs, affected by incidents between the outages : $Pmax_{i,t}^{\phi}, Pmin_{i,t}^{\phi}$.

We set $\Omega \subseteq \Delta \times \Theta \times \Psi \times \Phi$ the stochastic space, ω one "scenario" in Ω

Problem presentation Mathematical formulation

Variables

- Robust variables *here and now*, independent of scenarios
 - o(i, k) : Outage date of REP i at cycle k (week number, discrete)
 - r(i, k) : Refueling of REP i at cycle k (energy)
- Stochastic variables *wait and see* or *recourse*, dependent of scenarios
 - $p(i, t, \omega)$: Production level of REP *i* on time step *t* on scenario ω (*power*)
 - $s(i, t, \omega)$: Stock level of REP *i* at the end of time step *t* on scenario ω (*energy*)
 - $p(j, t, \omega)$: Production level of CG j on time step t on scenario ω (power)

Problem presentation Mathematical formulation

Initial Formulation

$$\begin{split} &\underset{o(i,k),r(i,k),p(i,t,\omega),p(j,t,\omega)}{\min} \Big\{ \sum_{i,k} C_{i,k}(o(i,k)) \cdot r(i,k) \\ &+ \underset{\omega}{\mathbb{E}} \Big[\sum_{j,t} C_{j,t}^{\omega} \cdot p(j,t,\omega) \cdot dt - \sum_{i} C_{i}^{T} \cdot s(i,T,\omega) \Big] \Big\} \\ & s.t. \\ &\sum_{i} p(i,t,\omega) + \sum_{j} p(j,t,\omega) = D_{t}^{\omega}, \ \forall (t,\omega), \\ &+ \text{ operational constraints for REPs (some of them non-linear) and CGs;} \\ &+ \text{ scheduling and resources constraints for the outages of the REPs.} \end{split}$$

- Cf. ROADEF/EURO Challenge 2010.
- Stochastic, mixed-integer, non-linear problem.
- Size : $I \approx 60, K \approx 5, J \approx 100, T \approx 5 \times 50 \times 40, |\Omega|$ huge.

Principles Outages movements Schedule evaluation Perspectives

Contents

Introduction

- Problem presentation
- Mathematical formulation
- 2 Current approach
 - Principles
 - Outages movements
 - Schedule evaluation
 - Perspectives
- 3 Research in progress
 - Where do we want to go?

Annexes

• References

Principles Outages movements Schedule evaluation Perspectives

Hypothesis and simplifications (1/2)

- Outages duration and hazardous faults of REPs are considered deterministic, refuelings are fixed :
 - Ω' ⊆ Δ × Θ : only the randomness of the *demand*, the *cost* and the *maximum power* of CGs are taken into account.
- Nuclear demand together with associated costs of CGs to satisfy the outstanding demand are pre-calculated in average over the set of scenarios Ω' for certain variations of the inital nuclear availability.
- Time step duration : week.

Principles Outages movements Schedule evaluation Perspectives

Hypothesis and simplifications (1/2)

- Outages duration and hazardous faults of REPs are considered deterministic, refuelings are fixed :
 - Ω' ⊆ Δ × Θ : only the randomness of the *demand*, the *cost* and the *maximum power* of CGs are taken into account.
- Nuclear demand together with associated costs of CGs to satisfy the outstanding demand are pre-calculated in average over the set of scenarios Ω' for certain variations of the inital nuclear availability.
- Time step duration : week.

Advantages

 No need to recalculate CGs production for every time step and every scenario.

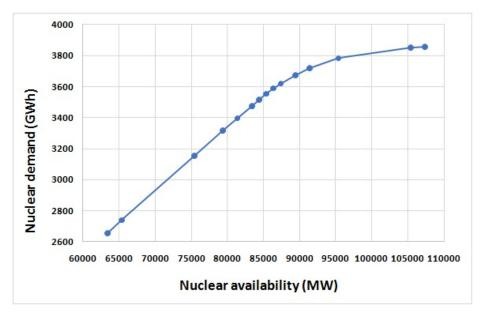
Disadvantages

- Loss of the extreme scenarios.
- Loss of demand variation inside the week and intra-weekly constraints.

Principles Outages movements Schedule evaluation Perspectives

Hypothesis and simplifications (2/2)

For the nuclear demand and cost of CGs we have functions of the following type for every week :



- Nuclear availability : depends on the number of ongoing outages and the stretch.
- Nuclear demand : it can not be greater than the nuclear availability.

D. Defossez, G. Petrou/EDF R&D

Principles Outages movements Schedule evaluation Perspectives

"Simplified" formulation

$$\begin{aligned} &\underset{o(i,k),p(i,t)}{\min} \Big\{ \sum_{i,k} C_{i,k}(o(i,k)) \cdot r_{i,k} - \sum_{i} C_{i}^{T} \cdot s(i,T) \\ &+ \sum_{t} C_{t}^{CG}(na(t)) \Big\} \\ &s.t. \sum_{i} p(i,t) = D_{t}^{N}(na(t)), \ \forall t, \\ &+ \text{ operational constraints for REPs;} \\ &+ \text{ scheduling and resources constraints for the outages of the REPs.} \end{aligned}$$

- na(t): nuclear availability at time step t, being a function of REPs outage schedule and production;
- C^{CG}_t(na): total cost of CGs, given the nuclear availability na at time step t;
- $D_t^N(na)$: nuclear demand, given the nuclear availability na at t.

Principles Outages movements Schedule evaluation Perspectives

Improving previous resolution methods

Frontal resolution of the problem's MILP formulation

- + Global optimum can be theoretically calculated
- ... in high CPU time.

Local search using price decomposition and MILP/LPs formulations

- + Fast method
- ... with no theoretical guarantee of optimality nor feasibilty.

Principles Outages movements Schedule evaluation Perspectives

Improving previous resolution methods

Frontal resolution of the problem's MILP formulation

- $+\,$ Global optimum can be theoretically calculated
- \ldots in high CPU time.

Local search using price decomposition and MILP/LPs formulations

- + Fast method
- ... with no theoretical guarantee of optimality nor feasibilty.
- ⇒ Develop an *Iterated Local Search*-type method, based on the potential observed at the challenge ROADEF/EURO 2010
 - Using heuristics.
 - Preserving the coupling constraints between sites.
 - Proposing outages permutations and « winter jumps ».
 - Winter jump : an outage scheduled before winter is moved after winter.

Principles Outages movements Schedule evaluation Perspectives

Iterated Local Search

Step 1 Repair the violations of the initial schedule :

- scheduling and resources constraints;
- minimum and maxixum cycle length.

Step 2 Gradient descent :

- to reduce the cost;
 - while always satisfying outages constraints;
 - penalizing stock constraints.

Step 3 Perturbations :

- to avoid local minimum;
 - implementing quasi-random movements, including permutations and winter jumps;
 - iterating with the gradient descent.

Within *reasonable* CPU time, evaluate the *maximum* number of *profitable* movements

Principles Outages movements Schedule evaluation Perspectives

Contents

Introduction

- Problem presentation
- Mathematical formulation
- 2 Current approach
 - Principles
 - Outages movements
 - Schedule evaluation
 - Perspectives
- 3 Research in progress
 - Where do we want to go?

Annexes

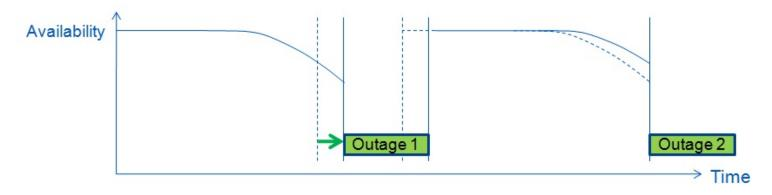
• References

Principles Outages movements Schedule evaluation Perspectives

Movement proper cost

Remark : if an outage is moved forward, then due to availablity variation, total cost will :

- decrease the weeks just before the outage;
- increase the weeks where the outage is moved;
- decrease the weeks of stretch at the end of the cycle.



An *approximation* of all these costs can be easily calculated and their sum is defined as the *proper cost* of the movement.

Principles Outages movements Schedule evaluation Perspectives

Movement total cost

However, movements can violate scheduling and ressources constraints

Objective : having calculated the proper cost of all movements, take into account the costs of moving other outages in order to repair constraints violations.

Dependencies

- For every possible movement :
 - enumerate the constraints that are violated;
 - enumarate the movements that can repair each violation;
 - keep the minimum cost for every violation.
- The total cost of a movement is defined as the sum of its proper cost and all the above minimum costs.

Principles Outages movements Schedule evaluation Perspectives

Heuristics (1/2)

Gradient descent

- O Calculate the total cost of all movements.
- Output the movement with the least negative total cost.
- ③ Repair violations and evaluate the new schedule.
- Oid the cost decrease?
 - Yes The movement is accepted. No It is added at the tabou list.
- Solution Are there any more movements with negative total cost, excluding the tabou list?
 - Yes Go to 1. No STOP.

Principles Outages movements Schedule evaluation Perspectives

Heuristics (2/2)

Perturbations

- Calculate :
 - the proper cost of all movements;
 - all the potential permutations;
 - all the potential winter jumps.
- 2 Apply a quasi-random set of movements.
- O Repair violations.
- Output the gradient descent and evaluate the new schedule.
- Oid the cost decrease?
 - Yes All the movements are accepted.
 - No Reject all the movements.

Principles Outages movements Schedule evaluation Perspectives

Contents

Introduction

- Problem presentation
- Mathematical formulation
- 2 Current approach
 - Principles
 - Outages movements
 - Schedule evaluation
 - Perspectives
- 3 Research in progress
 - Where do we want to go?

Annexes

• References

Principles Outages movements Schedule evaluation Perspectives

Methodology (1/2)

Objective : having an outage schedule, optimize the production of every REP for every time step.

Algorithm

- Initalize the production : all REPs produce at maximum.
 - constraints violation, no optimization.
- For every week, starting from the beginning of the period and advancing forward until the end :
 - given the nuclear availability, calculate the nuclear demand;
 - decide which REP should decrease its production in order to absorb the difference between nuclear availability and demand.

If the result is satisfying, STOP. Otherwise go to 2.

Principles Outages movements Schedule evaluation Perspectives

Methodology (2/2)

Problem : how to decide which REP should decrease production?

- 1st priority : satisfy the constraints
 - two constraints can be violated because of non-optimal production : minimum and maximum stock at the end of the production cycle
- 2nd priority : decrease the total cost
 - the decrease of production can be used in order to decrease the stretch decrease total cost

Since there is no proportional cost, *sort* the REPs in order to represent the above two criterions of *priority*

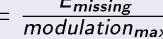
Principles **Outages movements** Schedule evaluation Perspectives

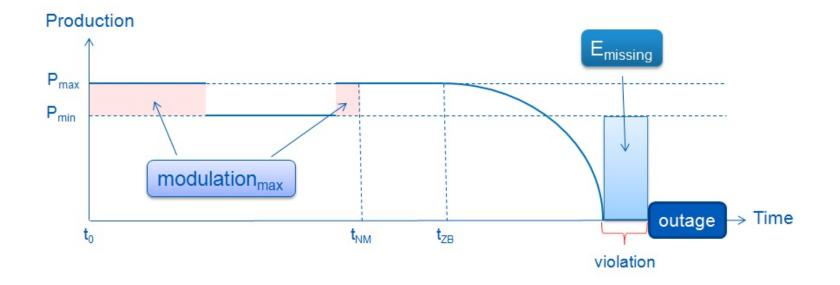
Nuclear plants classification : 1st class



- REPs that run out of stock before end of the cycle.
- Inner-class criterion :

 $riskMinStockViolation = \frac{E_{missing}}{modulation_{max}}$





Principles Outages movements Schedule evaluation Perspectives

Nuclear plants classification : 2nd class

Class *REP_{cost}* - "medium-cost" reactors

- REPs that do not violate any stock constraint at the end of the current cycle.
- Inner-class criterion :

marginalProfit_{modulation} = $\frac{cost(P_{max}) - cost(P_{min})}{P_{max} - P_{min}}$

Remark : by producing less (minimum power) :

- \Rightarrow REP stretch decreases;
- \Rightarrow REP availiablity increases;
- \Rightarrow CGs cost decreases.

By producing more (maximum power), cost increases.

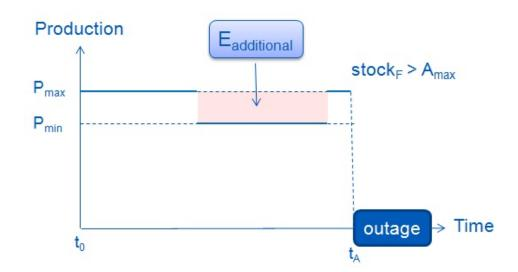
Principles Outages movements Schedule evaluation Perspectives

Nuclear plants classification : 3rd class

Class *REP_{maxStock}* - "low-cost" reactors

- REPs that violate the maximum stock constraint at the end of the cycle.
- Inner-class criterion :

$$riskMaxStockViolation = \frac{stock_F - A_{max}}{E_{additional}}$$



Principles Outages movements Schedule evaluation Perspectives

Methodology (recall)

Algorithm

- Initalize the production : all REPs produce at maximum.
 - constraints violation, no optimization.
- For every week, starting from the beginning of the period and advancing forward until the end :
 - given the nuclear availability, calculate the nuclear demand;
 - classify all the REPs;
 - decide which REP should decrease production in order to absorb the difference between nuclear availability and demand.

If the result is stabilizing, STOP. Otherwise go to 2.

Principles Outages movements Schedule evaluation Perspectives

Contents

Introduction

- Problem presentation
- Mathematical formulation

2 Current approach

- Principles
- Outages movements
- Schedule evaluation
- Perspectives

3 Research in progress

• Where do we want to go?

Annexes

• References

Principles Outages movements Schedule evaluation Perspectives

Still, a lot of work remains

Iterated Local Search improvement

- tune heuristics, stabilize the results and the performance;
- use of *CP* in order to repair explored, but non-feasible solutions.

Parallelism

- to explore multiple neighborhoods in parallel.
- to work with *multiple scenarios*;

Where do we want to go?

Contents

Introduction

- Problem presentation
- Mathematical formulation

Current approach

- Principles
- Outages movements
- Schedule evaluation
- Perspectives

3 Research in progress

• Where do we want to go?

Annexes

• References

A first step

- Implementing robustness of the schedule facing the uncertainty on outage duration
 - Possibly taking advantage of recourse on the reload
- Investigating the problem of stabilizing the solutions, along the re-optimizations performed bimonthly on a receding horizon.
 - Outage dates are very constrained decisions which cannot easily be changed. Currently constraints are added to the problem in order to keep the new solution close to the one computed the previous month. Could we do better? What about taking into account future re-optimizations i.e. recourse on the outage dates into the problem?

Where do we want to go?

One step beyond

- The formulation is anticipative : the future of every demand scenario is considered to be known the moment the decisions are taken \rightarrow the true production cost is underestimated.
- The offer/demand equilibrium is incomplete.
 - Some means of production are missing (hydroelectric plants...)
 - Some constraints are missing (dynamic constraints for the operation of the units, reserve constraints...)
- The stochastic space is still incomplete : uncertainties on REPs' max/min powers and current stocks are not taken into account.
- What about schedule strategies? Necessary to implement a closed-loop process using a simulator to reproduce the bimonthly re-optimization → "the" big challenge.

References

Contents

Introduction

- Problem presentation
- Mathematical formulation

Current approach

- Principles
- Outages movements
- Schedule evaluation
- Perspectives

B) Research in progress

• Where do we want to go?

Annexes

References

References I

R. Apparigliato Règles de décision pour la gestion du risque : Application à la gestion hebdomadaire de la production électrique. Thèse de l'Ecole Polytechnique. 2008

References

- S. Ben Salem. Gestion robuste de la production électrique à l'horizon court terme. Thèse de l'Ecole Centrale Paris. 2011.
- A. Ben-Tal, S. Boyd, A. Nemiroski Extendig Scope of Robust Optimization : Comprehensive Robust Counterparts of Uncertain Problems. Math. Program. Ser. B 107, 63-89 (2006)
- D. Bertsimas D.B. Brown, C. Caramanis *Theory and Applications of Robust Optimization*. Society for Industrial and Applied Mathematics. Vol. 53, No. 3 (2011)

References

References II

- N. Dupin. A 2-stage Robust Optimization Model for Planning Nuclear Maintenances with Uncertainty on their Durations.
 ISCO 2012. 2nd International Symposium on Combinatorial Optimization. Athens, April 17-21 2012.
- N. Dupin, M. Porcheron, P. Bendotti Towers a multi-stage robust formulation for the Nuclear Reactor Outage Scheduling Problem. EURO 2012. Vilnius. 2012.
- M. Minoux. Solving some Multistage Robust Decision Problems with Huge Implicitly Defined Scenario Trees. Algorithmic Operation Research Vol 4 (2009) 1-18
- M. Porcheron, A. Gorge, O. Juan, T. Simovic, G. Dereu. Challenge ROADEF/EURO 2010 : a large-scale energy management problem with varied constraints. EDF R&D, 2010.

References

References III

- M. Porcheron, P. Bendotti, N. Dupin Planification des Arrêts des Réacteurs Nucléaires d'EDF Extensions au challenge EURO/ROADEF 2010. ROADEF 2012. Angers. 2012.
- N. Remli. Robustesse en programmation linéaire. Thèse Université Paris-Dauphine, 2011.
- A. Rozenknop, R. Wolfler-Calvo, L. Alfandari, D. Chemla, L. Létocart Solving electricity production planning by column generation. Journal of Scheduling. Vol.16, Issue 6, 585-604 (2013)